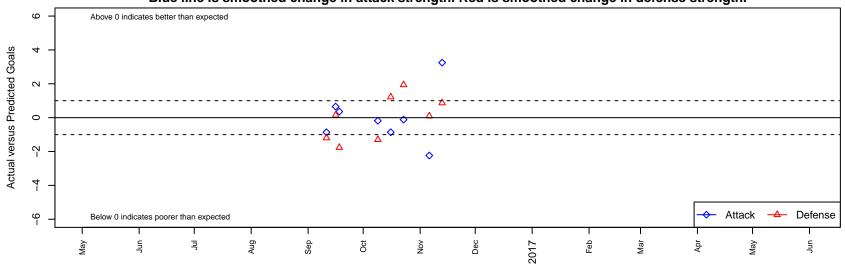
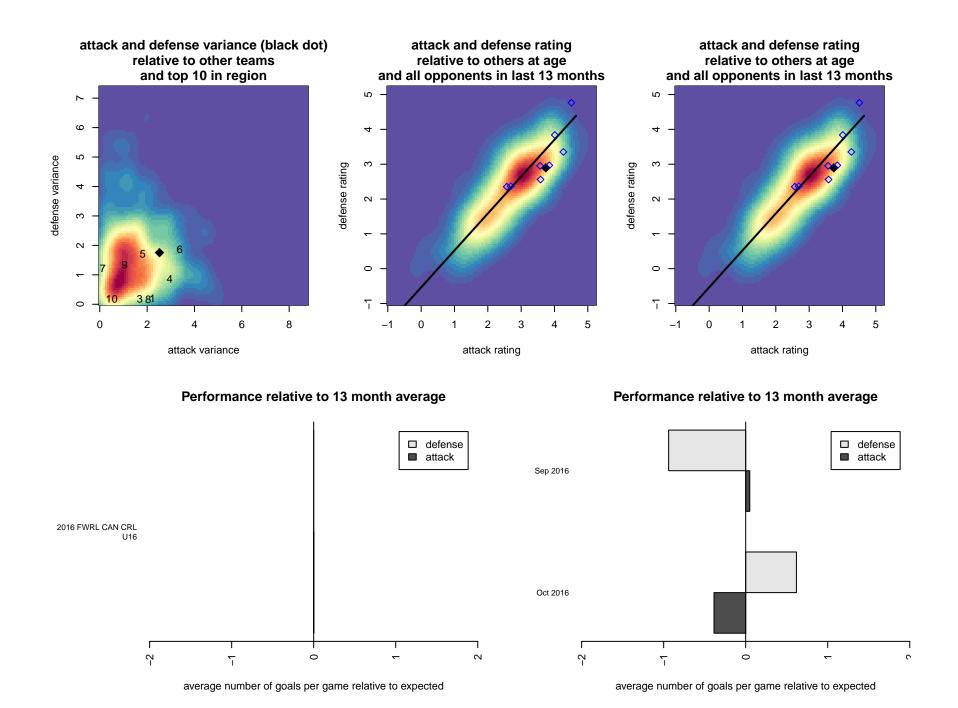
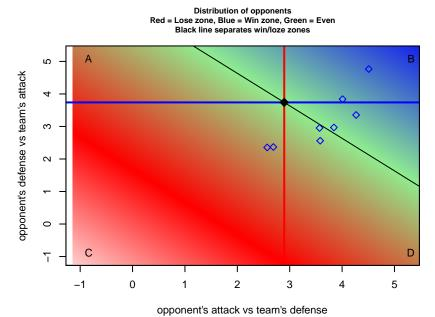
## San Jose Earthquakes CV Pre-Academy II B01

, CAN B01 total strength=1757 attack=42.07 defense=18.09 alt names used: CV/SJEQ 2001B PDA II Venues played: 2016 FWRL CAN CRL U16

## San Jose Earthquakes CV Pre-Academy II B01 Dots are actual minus expected GF (blue circles) and GA (red triangles). Blue line is smoothed change in attack strength. Red is smoothed change in defense strength.







olot. A=Neither has attack advantage, B=Opponent has both attack and defense advantage, C=Opponent has both attack and defense disadvantage, D=Both have

ate	home		away		venue	pred.home	pred.av
-11–13	Union City Premier Acadamicos B01	0	San Jose Earthquakes CV Pre-Academy II B01	7	2016 FWRL CAN CRL U16	0.87	3.75
-11–06	Santa Clara Sporting White B01	2	San Jose Earthquakes CV Pre-Academy II B01	0	2016 FWRL CAN CRL U16	2.09	2.24
-10–23	San Jose Earthquakes CV Pre-Academy II B01	3	Ravenswood SC Manchester United B01	0	2016 FWRL CAN CRL U16	3.12	1.94
-10–16	Santa Clara Sporting Green B01	2	San Jose Earthquakes CV Pre-Academy II B01	0	2016 FWRL CAN CRL U16	3.22	0.86
-10–09	San Jose Earthquakes CV Pre-Academy II B01	2	California Northstars B01	4	2016 FWRL CAN CRL U16	2.18	2.70
-09–18	El Camino Real Salinas Galaxy B01	6	San Jose Earthquakes CV Pre-Academy II B01	2	2016 FWRL CAN CRL U16	4.24	1.64
-09–16	San Jose Earthquakes CV Pre-Academy II B01	1	San Jose Earthquakes PDA B01	5	2016 FWRL CAN CRL U16	0.35	5.14
-09–11	San Jose Earthquakes CV Pre-Academy II B01	3	Livermore Fusion FC Maroon B01	2	2016 FWRL CAN CRL U16	3.86	0.80